

## **REBLOC 80A\_8**

**Standard element** 

Application Bridge system Installation Anchored



tested according to EN1317-1/2






Containment level Working width Impact severity level H2 (covers H1, N1, T3, T2 and T1) W1 (covers W2, W3, W4, W5, W6, W7 and W8) ASI B

#### **Product features & Advantages**

- > Anchoring depth only 12 cm to avoid protrusion of bridge sealing
- > No system movement with slim construction
- > Application on outermost edge of bridge possible



The anchored system with minimum working width is ideal for the application on the edge of bridges, for the protection of bridge piers as well as along the verge of roads.

The reliable restraint function is achieved by the tension bar in combination with five anchor points per element. The integrated coupling system connects the individual elements to form a continuous and strong chain, which safely dissipates the energy caused by vehicle impact.

Special dilatation elements for bridge expansion joints are available and take up movements caused by temperature fluctuations.

1



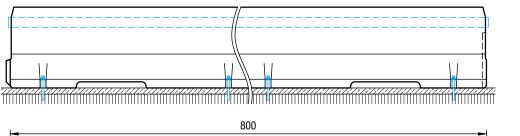
## **REBLOC 80A\_8**

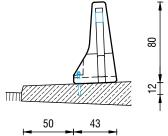
**Standard element** 

# H2 W1

### **Technical data**







all dimensions in cm

Containment level	H2
Working width	W1
Impact severity level	ASI B
Vehicle intrusion	VI2
Installation	anchored (5 $\times$ M20 adhesive anchors in concrete per element)
Terminal elements	not necessary, optional available
Dimensions L x W x H in cm	800 x 43 x 80 cm
Weight/element	3.700 kg
Elements/truck (24 t)	6 elements
Minimum installation length	56 m (not including terminal elements)
Curve radius	$r \ge 108$ m, smaller radii on request
Coupling/exposed steel parts	fully integrated, exposed parts hot-dip galvanized
CE certification	$\checkmark$

**REBLOC GmbH** Wiener Straße 662 · 3571 Gars/Kamp · Austria Tel.: +43 (0) 2985 30528 2900 Fax: +43 (0) 2985 30528 2901 office@rebloc.com

### www.rebloc.com

V3.0 - Copyright and pictures: REBLOC GmbH, changes and misprints reserved.